BUMBLE BEE FORAGER ABUNDANCE ON LOWLAND HEATHS IS PREDICATED BY SPECIFIC FLORAL AVAILABILITY RATHER THAN THE PRESENCE OF HONEY BEE FORAGERS: EVIDENCE FOR FORAGE RESOURCE PARTITIONING

Elizabeth Franklin^{1,2*}, Tadhg Carroll¹, Kate Rickard¹, Deborah Blake¹, and Anita Diaz¹

¹Department of Life and Environmental Sciences, Faculty of Science and Technology, Bournemouth University, Poole, BH12 5BB ²School of Environmental Sciences, University of Guelph, Guelph, Ontario, Canada, N1G 2W1

Abstract—Honey bees are being scrutinized for their potential impact upon wild bees. In lowland heath mosaics, a simple but resource rich habitat for pollinators, there is a higher probability of niche overlap for bumble bees and honey bees due to the requirement of similar resources and limited floral diversity. This study assesses i) if there is any evidence of forage competition between bumble bees and honey bees and ii) asks to what extent the number of bumble bee foragers in a lowland heath mosaic over the summer months is affected by floral resource availability in different heath types (wet/dry). Bumble bee and honey bee counts were conducted at 30 wet heath and 30 dry heath 20 m \times 20 m sites, in the Poole Basin, UK. The relationships between bumble bee and honey bee forager observations and ericaceous forage availability throughout the summer were evaluated using GLMMs considering presence and abundance of honey bees and specific floral availability as factors.

Only weak correlations of honey bee forager abundance on bumble bee forager abundance were detected. Instead, the most important factors relating to bumble bee numbers were the abundance of specific floral resources within the heath type (wet/dry). Bumble bees and honey bees showed resource use consistent with resource partitioning with bumble bees predominantly using wet heaths and honey bees using dry heaths. These findings provide evidence of the importance of maintaining complex habitat mosaics within broader habitats to promote coexistence between bumble bees and honey bees.

Keywords: Bumble bees, Honey bees, Competition, Lowland Heaths, Coexistence

INTRODUCTION

The honey bee (Apis mellifera) has long been suspected of competing for resources with wild bees as its populations are artificially modified by humans and their impact per colony is large (See: Goulson 2003b; Paini 2004; Mallinger, Grains-Day & Gratton 2017). This is important as many wild pollinators, such as bumble bees, are already in decline, due to many factors including agricultural intensification and urbanisation (Ghazoul 2005; Vanbergan 2013; Potts et al. 2010; Dicks 2012; Montero-Castano & Vila 2012). Bumble bees have been shown to use habitats in response to different factors including food availability (McFrederick & LeBuhn 2006; Ahrne et al. 2009; Bates et al. 2011; Moron et al. 2014) nest site availability (Osborne et al. 2008; Knight et al. 2009) and competition (Goulson 2003a; Goulson 2003b; Paini 2004). Several studies suggest that the introduction of honey bees disrupts the foraging of native wild bees through nectar depletion, reduction of foraging rates and increasing competition (Schaffer et al. 1983; Kato et al. 1999; Gross 2001; Paini 2004). Conversely, other studies suggest that honey bees have little or no effect on native bees from nectar depletion (Roubik 1983; Horskins & Turner 1999) and that changes in abundance of wild bees often correspond to changes in habitat induced by human activity with simple or homogeneous habitats having greater pollinator competition (Huryn 1997; Steffan-Dwenter & Kuhn 2003; Herbertsson et al. 2016; Lindström et al. 2016). It is important to consider the impact of the honey bee on wild bees as a reduction in bee diversity can lead to reduced crop yields in agricultural areas where honey bees are not efficient pollinators (Garibaldi et al. 2013) and a reduction in wild plant biodiversity (Biesmeijer et al. 2006).

Heathlands have high floral density and contribute one third of total nectar provision in the UK (not including Northern Ireland) (Baude et al. 2016). In the UK, heathlands are dominated by three ericaceous species (also called "ericoids"), *Calluna vulgaris, Erica tetralix* and *Erica cinerea* and as such are comparatively floristically simple (Rodwell 1998). Heathlands consist of a mosaic of different habitat types including dry, wet and mire heath habitats (JNCC 1990). In addition to this, the abundance of available forage in heathlands changes dynamically throughout the summer,

Received 3 June 2018, accepted 23 October 2018

^{*}Corresponding author: Elizabeth.franklin@uoguelph.ca

starting before May with (Ulex europaeus) then moving through the ericoids, Erica cinerea, Erica tetralix and Erica ciliaris, smaller species of Ulex and finishing with Calluna vulgaris into September (Forup & Memmot 2005). Ericoids are among the top four largest contributors to national nectar production in the UK, with 50% of the nation's nectar production coming from Calluna vulgaris and Erica cinerea along with the non-ericaceous Cirsium palustre and Trifolium repens (Baude et al. 2016). Calluna vulgaris has a predicted nectar yield of 147.5 Kg/ha/yr, Erica cinerea 160 Kg/ha/yr and Erica tetralix 160 Kg/ha/yr potentially making all three very valuable to pollinators (Baude et al. 2016). The long resource availability and presence of rich resources makes heathlands potentially very important to bumble bees. Heathlands also provide a highly economically valuable resource for honey bee keepers around Europe (Descamps et al. 2015). However, potential for niche overlap and competition on heathlands between honey bees and wild bees may be enhanced by the limited floral diversity available at the beginning and the end of the summer.

Bumble bees, especially short tongued bumble bees, have a high likelihood of niche overlap and foraging competition with honey bees due to having similar tongue lengths which dictate the resources that the bees can access (Hawkins 1969; Goulson et al. 2008). This study addresses if there is any evidence of foraging competition between bumble bees and honey bees for forage on lowland heath and explores the possibility of floral resource partitioning by monitoring the abundance of bumble bee foragers on lowland heath mosaics over the summer months in response to i) honey bee forager abundance and ii) floral resource availability in different heath types (wet/dry). If honey bees are competing with bumble bees for forage we expect to see a strong negative correlation between bumble bees and honey bees that cannot be explained by specific floral resource availability.

MATERIALS AND METHODS

Sixty heathland sites were surveyed 17th-23td July, 17th-26th August and 8th- 19th September 2015 across the Poole Basin, Dorset, UK (FigI, for Grid reference see SI). Site locations were selected at random within heathland areas with the restriction that each site consisted of a 20×20 m quadrat patch of homogeneous vegetation that was classified either as dry or wet heath (JNCC 1990). Sites were on average separated by 4494m (with 95% confidence limits of 419-8231m and an absolute minimum of 30m) and showed no spatial autocorrelation found with a Moran's I test for honey bee abundance (Z = -0.005, P = 0.385) or bumble bee abundance (Z = -0.010, P = 0.729). Thirty dry heaths were classified as having at least 25% ericaceous or Ulex cover with the presence of Calluna vulgaris, Erica cinerea, Ulex gallii and or Ulex minor (DI or EI.8 Phase I habitat survey) (JNCC 1990). Thirty wet heaths were classified as having at least 25% ericaceous cover with the presence of Molinia caerulea, some Sphagnum and Erica tetralix (D2 or EI.7 Phase I habitat survey) (JNCC 1990).

To calculate the floral abundance of ericoid species in terms of actual available percentage cover of ericoid floral resource, five 2×2 m quadrats were sampled haphazardly

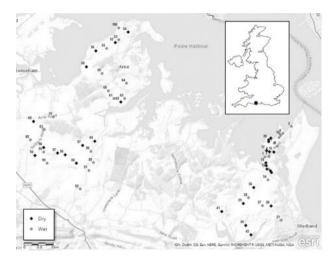


FIGURE I. Locations of wet and dry heath field sites (grey circles wet sites and black diamonds dry sites) with an inset map identifying the location of the sites within the UK (Grid references in SI.)

(but ensuring no overlap) within the 20×20 m quadrat in July, August and September. A record was made of the percentage cover of each ericoid species in full flower and percentage cover of each heather species in partial flower. Actual available % cover of floral resource was calculated as % cover of heathers in full flower + 0.5 (% cover of heathers in partial flower). The foraging interactions between pollinators and ericaceous floral resources were recorded each month on a 10 minute roughly 'W' shaped walk (to reduce resampling) within the 20 \times 20 m quadrat to evaluate foraging preferences and site use. All foraging interactions were all observed under good conditions for pollinators, warm (>15°C) and with low wind (Beaufort scale score 0-3). Pollinators were initially identified as B. terrestris/lucorum group, B. lapidarius, B. pratorum, B. pascuorum or Apis mellifera. Subsequently, due to some low observation counts, the Bombus species were considered together as one group. Most were B. terrestris/lucorum which together with B. lapidarius and B. pratorum have similar, relatively short, tongue lengths (Goulson et al. 2008). The remaining species, B. pascuorum has a medium tongue length (Goulson et al. 2008) but occurred very infrequently in our dataset.

Analysis

To assess the relationships between bumble bee presence/abundance, specific floral availability and the presence/abundance of honey bees a series of generalised linear mixed models were conducted within the glmmTMB (Magnussun et al. 2018) package in R (2017).

Relationships with the presence of bumble bees were tested with a binomial glmm model with month and site as random intercept factors and the presence of honey bees and the % floral cover of *C. vulgaris, E. cinerea, E. tetralix* and *E. cilliaris* as factors. Relationships with the presence of honey bees were also tested with a binomial glmm model with month and site as random intercept factors and the presence of bumble bees and the % floral cover of *C. vulgaris, E. cinerea, E. tetralix* and *E. cilliaris* as factors. Initial models contained all interactions but these were removed due to their limited effect (S2).

Relationships with the abundance of bumble bees in all sites and those shared with honey bees were tested with a zero inflated, Poisson, glmm model with month and site as random intercept factors and the abundance of honey bees and the % floral cover of *C. vulgaris, E. cinerea, E. tetralix* and *E. cilliaris* as factors. Relationships with the abundance of honey bees were also tested with a zero inflated, Poisson, glmm model with month and site as random intercept factors and the abundance of bumble bees and the % floral cover of *C. vulgaris, E. cinerea, E. tetralix* as factors. Initial models contained all interactions but these were removed due to their limited effect (S3 and S4).

Wet heaths are characterized by the presence of *E. tetralix* and dry heaths with the presence of *C. vulgaris* and *E. cinerea*. As such heath type was co-linear with these relative abundances and not included in the models.

RESULTS

The presence of bumble bees at a site was only significant positively correlated with the percentage floral cover of *E. cinerea.* Honey bee presence was only significantly correlated with the percentage floral cover of *C. vulgaris* (Table I, Fig 2A).

Bumble bee abundance was positively and significantly correlated with all heather percentage floral cover. Bumble bee abundance showed a significant but weakly negative correlation with honey bee abundance (Table 2, Fig 2A). Honey bee abundance was positively and significantly correlated with the percentage floral cover of *C. vulgaris* and *E. cinereal* and significantly and weakly negatively correlated with bumble bee abundance (Table 2. Fig 2A, Fig 3).

When both bumble bees and honey bees are present at a site, bumble bee abundance was only positively correlated with the percentage cover of *E. cinerea* and *E. tetralix*. Honey bee abundance was significantly and positively correlated with the percentage cover of *C. vulgaris* and *E. cinerea*. and significantly and weakly negatively correlated with bumble bee abundance (Table 3, Fig 2B).

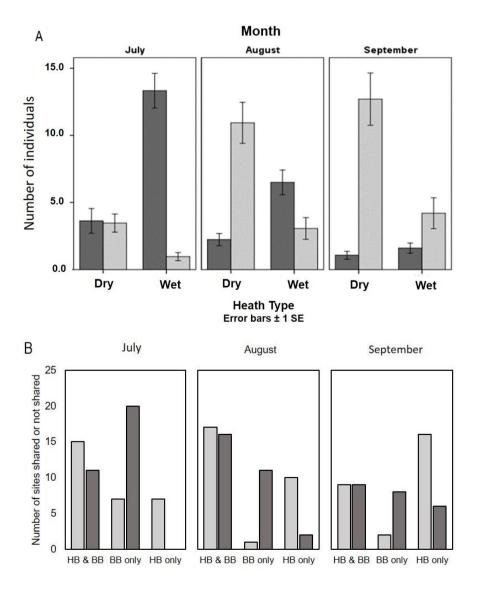


Figure 2. (A) The mean number of bumble bee (dark grey) and honey bee (light grey) observations on wet and dry heaths in July, August and September. Wet heath sites are dominated by *E. tetralix* and dry sites by *C.* vulgaris (Fig. 3). Whiskers display \pm 1SE.

(B) The number of sites shared by honey bees and bumble bees (HB & BB) and those with only bumble bees (BB only) or only honey bees (HB only) out of a total of 30 sites each month. Dark grey bars represent wet heath sites and dry heaths are light grey.

TABLE I. (A) The presence of bumble bees in response to specific heather availability and presence of honey bees. (B) The presence of honey bees in response to specific heather availability and presence of bumble bees. Significance is marked with * at $P \le 0.05$, ** at $P \le 0.01$ and *** at $P \le 0.001$.

Factor	Estimate (log)	Standard error	Z- Value	Р
(A) bumble bee presence $N = 180$				
% floral cover C. vulgaris	-0.013	0.011	-1.185	0.236
% floral cover <i>E. cinerea</i>	0.130	0.073	1.782	0.0747
% floral cover <i>E. tetralix</i>	0.176	0.070	2.500	0.0124*
% floral cover <i>E. cilliaris</i>	0.086	1.185	0.464	0.6427
Presence of honey bees	0.0152	0.5944	0.026	0.9796
(B) honey bee presence $N = 180$				
% floral cover <i>C. vulgaris</i>	0.064	0.022	2.882	0.004**
% floral cover <i>E. cinerea</i>	0.022	0.041	0.530	0.596
% floral cover <i>E. tetralix</i>	-0.024	0.019	-1.214	0.225
% floral cover <i>E. cilliaris</i>	-0.472	0.272	-1.736	0.083
Presence of bumble bees	0.059	0.693	0.086	0.932

TABLE 2. (A) The abundance of bumble bees in response to specific heather % cover and abundance of honey bees. (B) The abundance of honey bees in response to specific heather % cover and abundance of bumble bees. Significance is marked with * at $P \le 0.05$, ** at $P \le 0.01$ and *** at $P \le 0.001$.

Factor	Estimate (log)	Standard error	Z- Value	Р		
(A) bumble bee abundance $N=180$						
% floral cover <i>C. vulgaris</i>	0.0126	0.005	2.620	0.009**		
% floral cover <i>E. cinerea</i>	0.027	0.006	4.507	<0.001***		
% floral cover <i>E. tetralix</i>	0.223	0.003	6.881	<0.001***		
% floral cover <i>E. cilliaris</i>	0.040	0.010	3.935	<0.001***		
Abundance of honey bees	-0.062	0.014	-4.375	<0.001***		
(B) honey bee abundance $N = 180$						
% floral cover <i>C. vulgaris</i>	0.020	0.003	6.809	<0.001***		
% floral cover <i>E. cinerea</i>	0.032	0.009	3.558	<0.001***		
% floral cover <i>E. tetralix</i>	0.006	0.006	1.031	0.303		
% floral cover <i>E. cilliaris</i>	-0.420	0.132	-3.190	0.001		
Abundance of bumble bees	-0.103	0.021	-5.025	<0.001***		

TABLE 3. (A) The abundance of bumble bees in response to specific heather % cover and abundance of honey bees when sites are shared. (B) The abundance of honey bees in response to specific heather % cover and abundance of bumble bees when sites are shared. Significance is marked with * at $P \le 0.05$, ** at $P \le 0.01$ and *** at $P \le 0.001$.

Factor	Estimate (log)	Standard error	Z- Value	Р			
(A) bumble bee abundance – when sites are shared $N=76$							
% floral cover <i>C. vulgaris</i>	0.006	0.004	I.46	0.143			
% floral cover <i>E. cinerea</i>	0.21	0.001	2.418	0.016*			
% floral cover <i>E. tetralix</i>	0.025	0.004	6.034	<0.001***			
% floral cover <i>E. cilliaris</i>	0.077	0.074	1.039	0.299			
Abundance of honey bees	-0.020	0.015	-1.401	0.161			
(B) honey bee abundance– when sites are shared $N=76$							
% floral cover <i>C. vulgaris</i>	0.019	0.003	5.461	<0.001***			
% floral cover <i>E. cinerea</i>	0.026	0.010	2.731	0.006**			
% floral cover <i>E. tetralix</i>	0.002	0.006	0.370	0.711			
% floral cover <i>E. cilliaris</i>	-0.285	0.183	-7.557	0.119			
Abundance of bumble bees	-0.057	0.024	-2.397	0.017*			

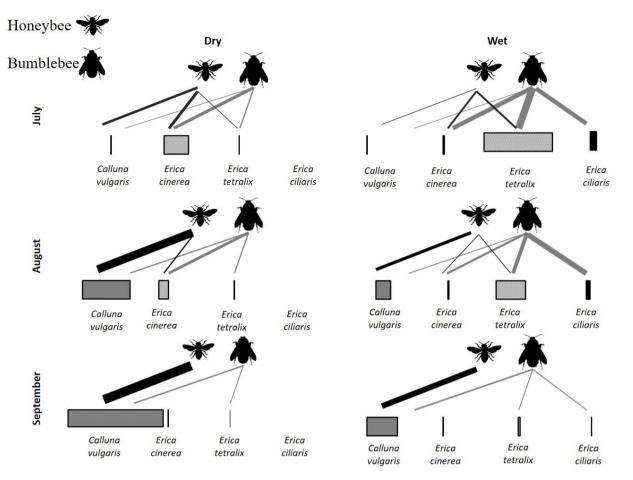


FIGURE 3. Relative mean forage availability (% cover) of each heather species on dry and wet heath types and mean forager observations on each heather species. Boxes are to the same scale with 1 unit representing 1% floral cover. Lines are to the same scale with each unit representing forager observation honey bees in black and bumble bees in grey.

DISCUSSION

The effect of honey bee forager abundance and any evidence of honey bee competition

This study detected no evidence of forager exclusion between bumble bees and honey bees for forage on lowland heath and demonstrates that where bumble bees and honey bees coexist in lowland heaths, their forager distribution is not highly related to each other's presence but the presence of the specific available forage. This indicates that honey bees are only likely to greatly impact bumble bee forager numbers when they are in very high density, such as close to a honey bee hive (Klemens & Volkmar 2006). This study also put honey bees 'in the spot light' and found that their abundance is also correlated with specific forage plants, mainly C. vulgaris and E. cinerea, characteristic of dry heaths. They also showed a weak but significant negative correlation with an increase bumble bee abundance even in shared sites but showed no evidence of being excluded by bumble bees. Although, the findings from this study suggest that it is unlikely that there is competition between bumble bees and honey bees for forage on lowland heath sites we cannot conclusively exclude any effect of competition (in either direction) as we have not considered colony fitness in our measures.

The bumble bee foragers in this study did not change their preferred forage plants in response to the presence of honey bee foragers as we found no significant interactions between heather availability and presence of honey bees. Instead bumble bees consistently focus their foraging on the *Erica* species regardless of number of honey bees. This contrasts with the findings of other studies where the presence of honey bees has resulted in a foraging pattern shift of the wild bees (Klemens & Volkmar 2006; Ishii et al. 2008; Magrach et al. 2007). It is probable that on lowland heath mosaics, where the forage heterogeneity exists over longer time periods, that stable resource portioning has the potential to exist.

It is in relatively homogeneous habitats, such as agricultural land, that negative impacts of honey bees on bumble bees have predominantly been reported (Lindström et al. 2016; Herbertsson et al. 2016). In such simple habitats there is limited alternative forage on which bumble bees can escape the competition with honey bees and where heterogeneity exists it is short lived with the presence of mass flowering crops. Our findings concur with those found in a study on woodlands, which also found that when heterogeneity of resources were available honey bees and wild bees demonstrated resource partitioning (Magrach et al. 2017). These authors found that competition and diet switches occurred when the crop the honey bees were feeding on stopped flowering and the honey bees moved into semi natural areas to find forage (Magrach et al. 2007). This study also supports the findings of Herbertsson et al. (2016) working in open grassland and road verge landscapes, who conclude that lower bumble bee forager abundance was correlated with honey bee abundance only where habitats were homogeneous; when habitats were heterogeneous, no negative effect of honey bee presence was detected. This study additionally provides an explanation for previously detected negative associations between bumble bees and honey bees (Forup & Memmot 2005). Forup and Memmot's (2015) study focused on dry heaths and suggests that their detected negative relationship between honey bees and bumble bees may be a result of honey bees moving into areas not suitable for the bumble bees. The present study confirms that hypothesis with a greater number of bumble bee forager being associated with Erica species in wet areas and honey bee foragers on Calluna in dry. This highlights the importance of looking beyond a single habitat when considering inter species competition for both potential habitat partitioning, as seen in this study, or in the breakdown of resource partitioning as seen in Magrach et al. (2017).

Lowland heath flowering phenology also correlates with the peak abundances of bumble bees and honey bees (Forup & Memmot 2005). Species in the genus *Erica* flower earlier and are the preferential forage of bumble bees, where *Calluna vulgaris* flowers later in the season and is the preferential forage for honey bees. In this way the potential for competition between these bees on lowland heaths is limited further.

Evidence for resource partitioning and implications for management

This study has demonstrated the crucial role of habitat heterogeneity though the availability of both wet and dry heaths for enabling bumble bees and honey bees to coexist through potentially portioning their use of floral resources. However, to support a diversity of bees within the landscape, connectivity between these spatially separated heath types needs to be maintained within foraging distances. For bumble bees this is likely ~ 1000 m (Walther-Hellwig & Frankl 2000; Knight et al. 2005) and other wild bees this is likely \sim 250 m (Gathmann & Tscharntke 2002). The temporal availability of resource heterogeneity is also important to avoid times of intense competition when resources are limited (Magrach et al. 2007). In agricultural systems where there is a fluctuating availability of mass flowering resources, the creation of floral resources with long flowering phenology may provide the long-term heterogeneity required to support stable resource partitioning as well as pollinator diversity (Albrecht et al. 2007). Habitat heterogeneity is also important for the other habitat requirements of pollinations such as nest site availability and overwintering sites (Osborne et al. 2008; Knight et al. 2009) that were not addressed in this study. In terms of forage, the results show that wet heaths provide better forage for bumble bees and findings from Moquet et al. (2015) suggest that wet heaths provide important early season (April and May) forage for bumble bees. However, wet heaths are likely to become saturated by water and be unfavourable for bumble bee nests of any of the subterranean nesting

bumble bees (*Bombus terrestris, B. lucorum, B. lapidarius* and *B. pratorum*) or the ground surface nesting species like *B. pascuorum* and *B. jonellus* (Prys-Jones & Corbet 1987) and consequently dry heaths may be needed for nesting areas. In addition, if there were only wet heaths the bumble bees come into more competition with honey bees for resources as the favoured honey bee forage plants (*Calluna vulgaris* and *Erica cinera*) would not be as abundant on wet heaths. Management to support the value of heathland as both a wildlife habitat and an economic resource for beekeepers, should therefore aim to maintain connectivity and floral diversity over the duration of the season.

Conclusions

This study found that bumble bee forager abundance is highly related to the floral availability of their favoured *Erica* forage on heathlands rather than honey bee forager abundance which indicates that bumble bees and honey bees may limit competition by resource partitioning. This study highlights that it is important to i) assess habitats for their within habitat heterogeneity when considering inter species interactions to detect resource partitioning ii) consider both sides of a potential competitive relationship and iii) maintain high habitat heterogeneity and forage diversity throughout the season in order to maintain coexistence between species with high potential niche overlap.

Author Contributions: Dr Franklin and Dr Diaz conceived the ideas, conducted analyses and designed methodology along with Tadhg Carroll, Kate Rickard and Deborah Blake collected and collated the data; Dr Franklin and Dr Diaz led the writing of the manuscript. All authors contributed critically to the drafts and gave final approval for publication.

ACKNOWLEDGEMENTS

We would like to thank the National Trust and the RSPB for the permission to survey on their land. We are particularly grateful for the specific support of David Brown and Michelle Brown. We would also like to thank the following Bournemouth University 2015 Purbeck Student Environment Research Team (SERT) members and supporting research staff for their assistance with mapping, site setup and floral surveys: Dr Andy Ford, Dr Pippa Gillingham, Gitte Kragh, Tom Dando, Suzanne Gibbon, Grace Burger, Jackie Jobes, Belinda George, Kinzie Watts, Emma-Louise Gill, Sam Hodgkinson, Cara Doyle, Michaela Pozzetti, Jessica Wiffen, Ollie Roberts, Frances Hale, Ash Pyke, Natalie Hewitt, Laura Hart, Glenn Saxby, Scarlett Robinson, Honey Hollingsworth, Alexandra Boliver-Brown, Hamish Lillywhite and Rebecca Gane.

APPENDICES

Additional supporting information may be found in the online version of this article:

APPENDIX I. Grid references of sample site locations, information on glmm models.

APPENDIX II. Full observational data set.

REFERENCES

Albrecht M, Duelli P, Müller C, Kleijn D, Schmid B (2007) The Swiss agri-environment scheme enhances pollinator diversity and plant reproductive success in nearby intensively managed farmland. Journal of Applied Ecology 44:813-22.

- Ahrne K, Bengtsson J, Elmqvist T (2009) Bumble bees (*Bombus* spp) along a gradient of increasing urbanization. PLoS One 15:4:e5574. doi.org/10.1371/journal.pone.0005574.
- Bates AJ, Sadler JP, Fairbrass AJ, Falk SJ, Hale JD, Matthews TJ (2011) Changing bee and hoverfly pollinator assemblages along an urban-rural gradient. PloS one I2:6:e23459. doi.org/10.1371/journal.pone.0023459.
- Baude M, Kunin WE, Boatman ND, Conyers S, Davies N, Gillespie MA, Morton RD, Smart SM Memmott J (2016) Historical nectar assessment reveals the fall and rise of floral resources in Britain. Nature 530:85-88. doi.org/10.1038/nature16532.
- Biesmeijer JC, Roberts SP, Reemer M, Ohlemüller R, Edwards M, Peeters T, Schaffers AP, Potts SG, Kleukers R, Thomas CD, Settele J (2006). Parallel declines in pollinators and insectpollinated plants in Britain and the Netherlands. Science 313:351-354.
- Descamps C, Moquet L, Migon M, Jacquemart A-L. (2015) Diversity of the Insect Visitors on *Calluna vulgaris* (Ericaceae) in Southern France Heathlands. Journal of Insect Science 15:130. doi.org/10.1093/jisesa/iev116.
- Dicks LV, Abrahams A, Atkinson J, Biesmeijer J, Bourn N, Brown C, Brown MJ, Carvell C, Connolly C, Cresswell JE, Croft P (2013) Identifying key knowledge needs for evidence-based conservation of wild insect pollinators: a collaborative cross-sectoral exercise. Insect Conservation and Diversity 6:435-46. doi.org/10.1111/j.1752-4598.2012.00221.x.
- Forup ML, Memmott J (2005) The relationship between the abundances of bumble bees and honey bees in a native habitat. Ecological Entomology 30:47-57. doi.org/10.1111/j.0307-6946.2005.00660.x.
- Gathmann A, Tscharntke T (2002) Foraging ranges of solitary bees. Journal of Animal Ecology 71:757-764. doi.org/10.1046/j.1365-2656.2002.00641.x.
- Ghazoul J (2005) Buzziness as usual? Questioning the global pollination crisis. Trends in Ecology and Evolution 31:367-373. doi.org/10.1016/j.tree.2005.04.026.
- Goulson D (2003a) Bumble bees: Their Behaviour and Ecology. Oxford University Press, Oxford, UK.
- Goulson D (2003b) Effects of introduced bees on native ecosystems. Annual Review of Ecology Evolution and Systematics. 34:I-26. doi.org/10.1146/annurev.ecolsys.34.011802.132355.
- Goulson D, Lye GC, Darvill B (2008) Diet breadth, coexistence and rarity in bumble bees. Biodiversity Conservation 17:3269-3288. doi.org/10.1007/s10531-008-9428-y.
- Gross CL (2001) The effect of introduced honey bees on native bee visitation and fruit-set in Dillwynia juniperina (Fabaceae) in a fragmented ecosystem. Biodiversity Conservation 102:89-95. doi.org/10.1016/S0006-3207(01)00088-X.
- Hawkins RP (1969) Length of tongue in a honey bee in relation to the pollination of red clover. Journal of Agricultural Science 73:489-493. doi.org/10.1017/S0021859600020128.
- Herbertsson L, Lindström SA, Rundlöf M, Bommarco R, Smith HG (2016) Competition between managed honey bees and wild bumble bees depends on landscape context. Basic and Applied Ecology 17:609-616. doi.org/10.1016/j.baae.2016.05.001.
- Horskins K, Turner VB (1999) Resource use and foraging patterns of honey bees, *Apis mellifera*, and native insects on flowers of Eucalyptus costata. Austral Ecology 24:221-227. doi.org/10.1046/j.1442-9993.1999.00965.x
- Huryn VM (1997) Ecological impacts of introduced honey bees. The Quarterly Review of Biology 72:275-297. doi.org/ 10.1086/419860.

- Ishii HS, Kadoya T, Kikuchi R, Suda SI, Washitani I (2008) Habitat and flower resource partitioning by an exotic and three native bumble bees in central Hokkaido, Japan. Biological Conservation 141:2597-607. doi.org/10.1016/j.biocon.2008.07.029.
- JNCC (1990) Unit EF. Handbook for Phase I habitat survey a technique for environmental audit
- Kato M, Shibata A, Yasui T, Nagamasu H (1999) Impact of introduced honey bees, *Apis mellifera*, upon native bee communities in the Bonin (Ogasawara) Islands. Researches on Population Ecology 41:217-228. doi.org/10.1007%2Fs101440050025.
- Klemens E, Volkmar W (2006) Increased density of honey bee colonies affects foraging bumble bees. Apidologie 37:517-532. doi.org/10.1051/apido:2006035.
- Knight ME, Martin AP, Bishop S, Osborne JL, Hale RJ, Sanderson RA, Goulson D (2005) An interspecific comparison of foraging range and nest density of four bumble bee (*Bombus*) species. Molecular Ecology 14:1811-1820. doi.org/10.11111/j.1365-294X.2005.02540.x.
- Knight ME, Osborne JL, Sanderson RA, Hale RJ, Martin AP, Goulson D (2009) Bumble bee nest density and the scale of available forage in arable landscapes. Insect Conservation and Diversity 2:116-124. doi.org/10.1111/j.1752-4598.2009. 00049.x.
- Lindström SA, Herbertsson L, Rundlöf M, Bommarco R, Smith HG (2016) Experimental evidence that honey bees depress wild insect densities in a flowering crop. Proceedings of the Royal Society B 283:20161641.
- Magrach A, González-Varo JP, Boiffier M, Vilà M, Bartomeus I (2017) Honey bee spillover reshuffles pollinator diets and affects plant reproductive success. Nature Ecology & Evolution 1:1299– 1307. doi:10.1038/s41559-017-0249-9.
- McFrederick QS, LeBuhn G (2006) Are urban parks refuges for bumble bees *Bombus* spp. (Hymenoptera: Apidae)? Biological Conservation 129:372-382. doi.org/10.1016/j.biocon. 2005.11.004
- Magnussun et al. (2018) glmmTMB: Generalized Linear Mixed Models using Template Model Builder. [online] URL https://CRAN.R-project.org/package=glmmTMB
- Mallinger RE, Gaines-Day HR, Gratton C. (2017) Do managed bees have negative effects on wild bees? A systematic review of the literature. PloS one 12:e0189268.
- Montero-Castaño A, Vila M (2012) Impact of landscape alteration and invasions on pollinators: a meta-analysis. Journal of Ecology 100:884-893. doi.org/10.1111/j.1365-2745.2012.01968.x.
- Moquet L, Mayer C, Michez D, Wathelet B, Jacquemart AL (2015) Early spring floral foraging resources for pollinators in wet heathlands in Belgium. Journal of Insect Conservation 19:837-848. doi.org/10.1007/s10841-015-9802-5.
- Moron D, Skorka P, Lenda M, Rozej-Pabijan E, Wantuch M, Kajzer-Bonk J, Waldemar C. et al. (2014) Railway Embankments as New Habitat for Pollinators in an Agricultural Landscape. PloS one 9:7: e101297. doi.org/10.1371/journal.pone.0101297.
- Osborne JL, Martin AP, Shortall CR, Todd AD, Goulson D, Knight ME, Hale RJ, Sanderson RA (2008) Quantifying and comparing bumble bee nest densities in gardens and countryside habitats. Journal of Applied Ecology 45:784-792. doi.org/10.1111/j.1365-2664.2007.01359.x.
- Paini DR (2004) Impact of the introduced honey bee (*Apis mellifera*)(Hymenoptera: Apidae) on native bees: a review. Austral Ecology 29:399-407. doi.org/10.1111/j.1442-9993.2004.01376.x.

- Potts SG, Biesmeijer JC, Kremen C, Neumann P, Schweiger O, Kunin WE (2010) Global pollinator declines: trends, impacts and drivers. Trends in Ecology and Evolution 25:345-353. doi.org/10.1016/j.tree.2010.01.007.
- Prys-Jones OE, Corbet SA (1987) Bumble bees. Cambridge University Press.
- R Core Team (2017). R: A language and environment for statistical computing. R Foundation for Statistical Computing, Vienna, Austria. [online] URL https://www.R-project.org/.
- Rodwell JS (1998) British Plant Communities: Volume 2, Mires and Heaths. Vol. 2. Cambridge University Press.
- Roubik DW (1983) Experimental Community Studies: Time-Series Tests of Competition between African and Neotropical Bees. Ecology 64:971-978. doi.org/10.2307/1937803.
- Schaffer WM, Zeh DW, Buchmann SL, Kleinhans S, Schaffer MV, Antrim J (1983) Competition for nectar between introduced honey

bees and native North American bees and ants. Ecology 64:564-577. doi.org/10.2307/1939976.

- Steffan-Dewenter I, Tscharntke T (2000) Resource overlap and possible competition between honey bees and wild bees in central Europe. Oecologia 122:288-296. doi.org/10.1007/ s004420050034.
- Steffan-Dewenter I, Kuhn A (2003) Honey bee foraging in differentially structured landscapes. Proceedings of the Royal Society London B 270:569-575. doi.org/10.1098/rspb.2002.2292.
- Vanbergen AJ (2013) Threats to an ecosystem service: pressures on pollinators. Frontiers in Ecology and the Environment 11:251-259. doi.org/10.1890/120126.
- Walther-Hellwig K, Frankl R. (2000) Foraging habitats and foraging distances of bumble bees, Bombus spp. (Hym., Apidae), in an agricultural landscape. Journal of Applied Entomology 124:299-306. Doi.org/10.1046/j.1439-0418.2000.00484.x.

COBY This work is licensed under a Creative Commons Attribution 3.0 License.